

UNITED KINGDOM · CHINA · MALAYSIA

◆□▶ ◆□▶ ◆三▶ ◆三▶ 三日 ● ○○○

# The Geometry of Sloppiness

EMILIE DUFRESNE School of Mathematics and Statistics University of Nottingham

(with Heather Harrington, and Dhruva Raman)

Discrete Methods in Molecular Biology, SIAM AN17, Pittsburgh, PA, USA 12 July 2017

# Sloppiness

#### Understanding the uncertainty in parameter estimation



OPEN a ACCESS Freely available online

PLOS COMPUTATIONAL BIOLOGY

#### Universally Sloppy Parameter Sensitivities in Systems Biology Models

#### Ryan N. Gutenkunst<sup>1\*</sup>, Joshua J. Waterfall<sup>2</sup>, Fergal P. Casey<sup>3</sup>, Kevin S. Brown<sup>4</sup>, Christopher R. Myers<sup>5</sup>, James P. Sethna<sup>1</sup>

1 Laboratory of Atomic and Solid Stet Physics, Cornel University, thear, New York, United States of America, 2 Opartment of Molecular Biology and Genetics, Ceniell University, thear, New York, United States of America, 2 Destinations of Atomica, 2 USC and Convery Institute of Biologuar Atomica, 2 State States of America, 2 State States of Atomica, 2 State States of America, 2 States States of Atomica, 2 States States of America, 2 States of America,

Quantitative computational models play an increasingly important role in modern biology. Such models typically involve many free parameters, and assigning their values is often a substantial obstacle to model development. Directly measuring in vivo biochemical parameters is difficult, and collectively fitting them to other experimental data often yields large parameter uncertainties. Nevertheless, in earlier work we showed in a growth-factor-signaling model that collective fitting could yield well-constrained predictions, even when it left individual parameters very poorly constrained. We also showed that the model had a "sloppy" spectrum of parameter sensitivities, with eigenvalues roughly evenly distributed over many decades. Here we use a collection of models from the literature to test whether such sloppy spectra are common in systems biology. Strikingly, we find that every model we examine has a sloppy spectrum of sensitivities. We also test several consequences of this sloppiness for building predictive models. In particular, sloppiness suggests that collective fits to even large amounts of ideal time-series data will often leave many parameters poorly constrained. Tests over our model collection are consistent with this suggestion. This difficulty with collective fits may seem to argue for direct parameter measurements, but sloppiness also implies that such measurements must be formidably precise and complete to usefully constrain many model predictions. We confirm this implication in our growth-factor-signaling model. Our results suggest that sloppy sensitivity spectra are universal in systems biology models. The prevalence of sloppiness highlights the power of collective fits and suggests that modelers should focus on predictions rather than on parameters.

Citation: Gutenkunst RN, Waterfall JJ, Casey FP, Brown KS, Myers CR, et al. (2007) Universally sloppy parameter sensitivities in systems biology models. PLoS Comput Biol 3(10): e189. doi:10.1371/journal.pcbi.0030189

School of Mathematical Sciences University of Nottingham

SIAM AN17, 12 July 2017

The geometry of Sloppiness 2

# An equivalence relation on parameter space from the University of Nottingham Mathematical models with perfect data

- M is a mathematical model describing the behaviour of a variable x ∈ X ⊆ ℝ<sup>m</sup> depending on a parameter p ∈ P ⊆ ℝ<sup>r</sup> and with measurable output y ∈ Y ⊆ ℝ<sup>n</sup>.
- Specify a choice of "perfect data" z.

# An equivalence relation on parameter space 🧯



Mathematical models with perfect data

- (M, z) is a mathematical model with a choice of "perfect data" z.
- This choice of perfect data induces an equivalence relation  $\sim_{M,z}$  on the parameter space *P*.

# An equivalence relation on parameter space



Mathematical models with perfect data

- (M, z) is a mathematical model with a choice of "perfect data" z.
- ► This choice of perfect data induces an equivalence relation ~<sub>M,z</sub> on the parameter space P.

#### Example (Real-analytic ODE systems)

 $\dot{x} = f(p, x)$ , y = g(x), where f and g are real-analytic functions and X and P are real-analytic manifolds.

and for  $p \in P$  perfect data is chosen to be

- Time series data:  $(y(t_1), \ldots, y(t_N))$  for  $0 \leq t_1 < \cdots < t_N$ .
- Steady state data:

$$\{y \in Y \mid f(p,x) = 0, y = g(x)(, x(0) \in X_0)\}.$$

The model equivalence relation and its equivalence classes



M describes the behaviour of the variable  $x\in\mathbb{R}_{\geqslant0}$  depending on  $(a,b)\in\mathbb{R}_{\geqslant0}^2$  via

$$x(a,b,t) = e^{-at} + e^{-bt}.$$

The model equivalence relation and its equivalence classes



M describes the behaviour of the variable  $x\in\mathbb{R}_{\geqslant0}$  depending on  $(a,b)\in\mathbb{R}_{\geqslant0}^2$  via

$$x(a,b,t) = e^{-at} + e^{-bt}$$

Perfect data produced by the parameter (a, b):

► The perfect measurements (e<sup>-at1</sup> + e<sup>-bt1</sup>,..., e<sup>-atN</sup> + e<sup>-btN</sup>) for some N and timepoints t<sub>1</sub> < ··· < t<sub>N</sub>.

The model equivalence relation and its equivalence classes



M describes the behaviour of the variable  $x\in\mathbb{R}_{\geqslant0}$  depending on  $(a,b)\in\mathbb{R}_{\geqslant0}^2$  via

$$x(a,b,t) = e^{-at} + e^{-bt}$$

Perfect data produced by the parameter (a, b):

• The perfect measurements  $(e^{-at_1} + e^{-bt_1}, \dots, e^{-at_N} + e^{-bt_N})$  for some N and timepoints  $t_1 < \dots < t_N$ .

Taking measurements at two distinct nonzero timepoints induces the same equivalence relation on P as knowing the value of  $e^{-at} + e^{-bt}$  for all t (the continuous data), that is for  $0 < t_1 < \cdots < t_N$ , we have

$$\sim_{M,t_1,\ldots,t_N} = \sim_{M,\infty}.$$

School of Mathematical Sciences University of Nottingham

SIAM AN17, 12 July 2017

The geometry of Sloppiness 8  $\langle \Box \rangle \langle \Box \rangle \langle \Box \rangle \langle \Xi \rangle \langle \Xi \rangle \langle \Xi \rangle \langle \Xi \rangle \langle \Box \rangle \langle \Box \rangle$ 

The model equivalence relation and its equivalence classes



*M* describes the behaviour of the variable  $x \in \mathbb{R}_{\ge 0}$  depending on  $(a, b) \in \mathbb{R}_{\ge 0}^2$  via

$$x(a,b,t) = e^{-at} + e^{-bt}.$$

- It is easy to see that  $(a, b) \sim_{M,\infty} (b, a)$ .
- One can show that the equivalence class of (a, b) is

$$\{(a, b), (b, a)\} \qquad \text{if } a \neq b$$
$$\{(a, a)\} \qquad \text{if } a = b.$$

School of Mathematical Sciences University of Nottingham

SIAM AN17, 12 July 2017

 The geometry of Sloppiness
 9

 < □ > < □ > < □ > < ≥ > < ≥ > < ≥ < < > < ≥</td>





#### Definition

A model prediction map is a function  $\phi: P \to \mathbb{R}^N$  giving the perfect data (the model predictions) as a function of the parameter which factors through the set-theoretic quotient  $P/\sim_{M,z}$  and is injective on the equivalence classes.

• The existence of a model prediction map requires that the perfect data z produced for the parameter p can be identified with a point of  $\mathbb{R}^N$  for some N.

### Model prediction maps Geometric realizations of the quotient $P/\sim_{M,z}$ .



#### Definition

A model prediction map is a function  $\phi: P \to \mathbb{R}^N$  giving the perfect data (the model predictions) as a function of the parameter which factors through the set-theoretic quotient  $P/\sim_{M,z}$  and is injective on the equivalence classes.

• The existence of a model prediction map requires that the perfect data z produced for the parameter p can be identified with a point of  $\mathbb{R}^N$  for some N.

#### Remark

The sloppiness literature calls the closure of the image of a model prediction map a "model manifold", although it is not a manifold in general.

School of Mathematical Sciences University of Nottingham SIAM A

SIAM AN17, 12 July 2017

# Noisy data and sloppiness

The case of additive Gaussian measurement noise



•  $z \sim \mathcal{N}(\phi(p), \Sigma)$ , with probability density function  $\psi(p, z)$ ,

School of Mathematical Sciences University of Nottingham

SIAM AN17, 12 July 2017

 The geometry of Sloppiness
 12

 < □ → < ⊡ → < ⊇ → < ⊇ → < ⊇ → < ⊇</td>



•  $z \sim \mathcal{N}(\phi(p), \Sigma)$ , with probability density function  $\psi(p, z)$ ,

This induces a premetric on P via the Kullback-Liebler divergence:

$$d(p',p) = \int_{Z} \psi(p,z) \log\left(\frac{\psi(p,z)}{\psi(p',z)}\right) dz$$
$$= \left(\frac{1}{2} (\phi(p') - \phi(p))^{T} \Sigma^{-1} (\phi(p') - \phi(p))\right).$$

School of Mathematical Sciences University of Nottingham

SIAM AN17, 12 July 2017

 The geometry of Sloppiness
 13

 < □ > < ⊕ > < ≧ > < ≧ > < ≧ > < ≧ < </td>



•  $z \sim \mathcal{N}(\phi(p), \Sigma)$ , with probability density function  $\psi(p, z)$ ,

This induces a premetric on P via the Kullback-Liebler divergence:

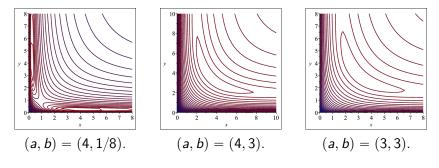
$$d(p',p) = \left(\frac{1}{2} \left(\phi(p') - \phi(p)\right)^T \Sigma^{-1} \left(\phi(p') - \phi(p)\right)\right).$$

Definition (A qualitative definition of sloppiness)

We say that a mathematical model  $(M, \phi, \psi, d_P)$  is sloppy at  $p_0$  if in a neighborhood of  $p_0$  the premetric d diverges significantly from the reference metric  $d_P$  on parameter space.

School of Mathematical Sciences University of Nottingham SIAM AN17, 12 July 2017





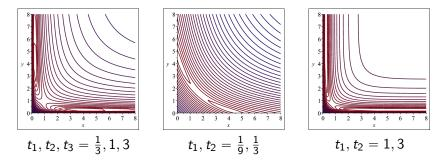
Level curves of  $\sqrt{d(\cdot, (a, b))}$  for the model prediction map given by taking  $t_1, t_2, t_3 = \frac{1}{3}, 1, 3$  assuming additive Gaussian noise with identity covariance.

School of Mathematical Sciences University of Nottingham

SIAM AN17, 12 July 2017

The geometry of Sloppiness15 $\langle \Box \rangle$  $\langle \Box \rangle$  $\langle \Xi \rangle$  $\Xi \rangle$  $\langle \Box \rangle$  $\langle \Box \rangle$  $\langle \Xi \rangle$  $\langle \Xi \rangle$ 





Level curves of  $\sqrt{d(\cdot, (4, 1/8))}$  for the model prediction map given by taking the stated timepoints assuming additive Gaussian noise with identity covariance.

School of Mathematical Sciences SIAM AN1 University of Nottingham

SIAM AN17, 12 July 2017





Assume that  $d_P = d_2$  is the standard Euclidean metric. Suppose

that  $d(\cdot, p_0) \colon P \to \mathbb{R}_{\ge 0}$  is twice continuously differentiable in a neighbourhood of  $p_0$ .

$$d(p, p_0) = \frac{1}{2} \langle (p - p_0), \nabla_p^2 d(p, p_0)(p - p_0) \rangle + \mathcal{O}(\|(p - p_0)\|_2),$$





Assume that  $d_P = d_2$  is the standard Euclidean metric. Suppose

that  $d(\cdot, p_0) \colon P \to \mathbb{R}_{\ge 0}$  is twice continuously differentiable in a neighbourhood of  $p_0$ .

$$d(p,p_0) = \frac{1}{2} \langle (p-p_0), \nabla_p^2 d(p,p_0)(p-p_0) \rangle + \mathcal{O}(\|(p-p_0)\|_2),$$

•  $\nabla_p^2 d(p, p_0)$  is known as the Fisher Information Matrix (FIM).





Assume that  $d_P = d_2$  is the standard Euclidean metric. Suppose

that  $d(\cdot, p_0) \colon P \to \mathbb{R}_{\ge 0}$  is twice continuously differentiable in a neighbourhood of  $p_0$ .

$$d(p,p_0) = \frac{1}{2} \langle (p-p_0), \nabla_p^2 d(p,p_0)(p-p_0) \rangle + \mathcal{O}(\|(p-p_0)\|_2),$$

- $\nabla_p^2 d(p, p_0)$  is known as the Fisher Information Matrix (FIM).
- The FIM induces a pseudometric on parameter space

$$d_{\mathrm{FIM},\mathrm{p}_{0}} \colon P \times P \to \mathbb{R}_{\geq 0}$$
$$(p,p') \mapsto \frac{1}{2} \Big\langle (p-p'), \left( \nabla_{p}^{2} d(p,p_{0}) \right) |_{p=p_{0}}(p-p') \Big\rangle.$$

which is a linear approximation of d near  $p_0$ .

School of Mathematical Sciences University of Nottingham

SIAM AN17, 12 July 2017

 The geometry of Sloppiness
 19

 < □ > < ⊡ > < ⊡ > < ≧ > < ≧ > < ≧ > < ≧ < </td>





Assume that  $d_P = d_2$  is the standard Euclidean metric.

$$d(p, p_0) = \frac{1}{2} \langle (p - p_0), \nabla_p^2 d(p, p_0)(p - p_0) \rangle + \mathcal{O}(\|(p - p_0)\|_2),$$

•  $\nabla_p^2 d(p, p_0)$  is known as the Fisher Information Matrix (FIM).

#### Definition

We say that a mathematical model  $(M, \phi, \psi, d_2)$  is infinitesimally sloppy at a parameter  $p_0$  if there are several orders of magnitude between the largest and smallest eigenvalues of the FIM at  $p_0$ .

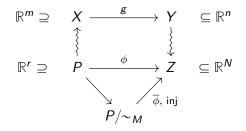
We define the infinitesimal sloppiness at  $p_0$  to be the condition number of the FIM at  $p_0$ , that is, the ratio between its largest and smallest eigenvalues.

School of Mathematical Sciences University of Nottingham SIAM AN17, 12 July 2017

# A mathematical foundation of sloppiness



A summary of how everything fits together



# Thank you for your attention!

School of Mathematical Sciences University of Nottingham

SIAM AN17, 12 July 2017

 The geometry of Sloppiness
 21

 < □ > < ⊡ > < ⊡ > < ≧ > < ≧ > < ≧ > < ≧ < </td>